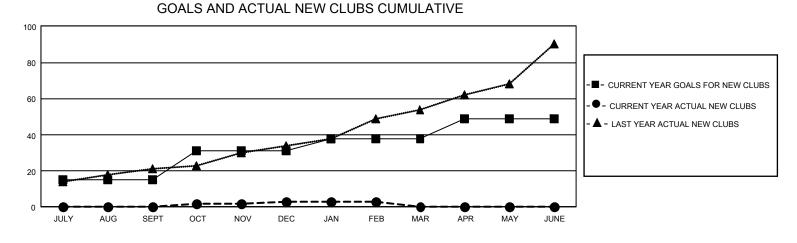


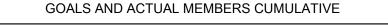
GAT MONTHLY MEMBERSHIP PROGRESS REPORT

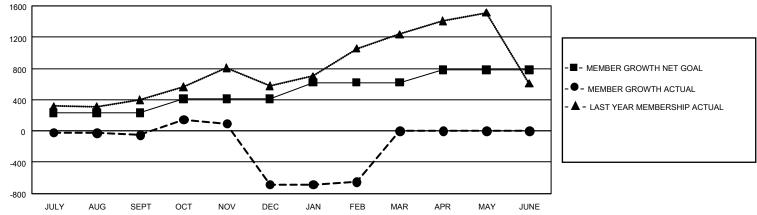
GMT Constitutional Area 6, Group A

REPORT DOES NOT INCLUDE CLUBS IN UNDISTRICTED AREAS.

Clubs				Members			
RESULTS FOR 2022-2023				RESULTS FOR 2022-2023			
QUARTER	NEW CLUB GOAL	NEW CLUBS	DROPPED CLUBS	QUARTER	MBER GROWTH NET GOAL	MEMBER GROWTH ACTUAL	DROPPED MEMBERS ACTUAL (including transfers)
JULY/AUG/SEPT	- 45	0	3	JULY/AUG/SEPT	235	343	359
OCT/NOV/DEC	48	3	22	OCT/NOV/DEC	175	503	1,081
JAN/FEB/MAR	21	0	5	JAN/FEB/MAR	210	232	164
APR/MAY/JUNE	33	0	0	APR/MAY/JUNE	160	0	0







CLUBS OF 523 ADDED 1 GENDER DISTRIBUTION
MORE NEW MEMBERS MALE 7,273 (70.85%)
FEMALE 2,993 (29.15%)
NON BINARY 0 (0.00%)
PREFER NOT TO ANSWER 0 (0.00%)
TOTAL FAMILY UNIT MEMBERS 7.720
ICK HERE FOR
MULATIVE MEMBERSHIP FAMILY MEMBERS PAYING HALF DUES 5,768 TA FAMILY MEMBERS PAYING HALF DUES 5,768
NON BINARY 0 (0.00%) PREFER NOT TO ANSWER 0 (0.00%) ICK HERE FOR TOTAL FAMILY UNIT MEMBERS 7,72 MULATIVE MEMBERSHIP FAMILY MEMBERS PAYING HALE DUES 5,72